

GOALS



Monitoring stock trends daily



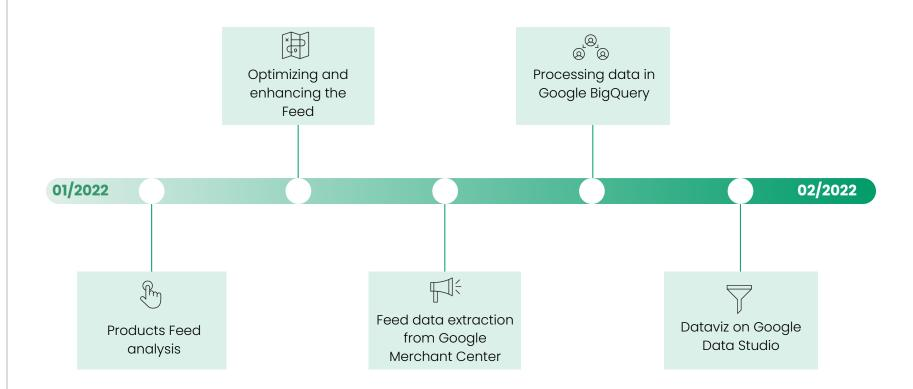
Analyzing price performance and related benchmarks



Taking strategic decisions on digital campaigns, by monitoring the ecommerce stock



OUR APPROACH



OVERVIEW STOCK MONITORING

General overview

Yesterday Data (vs. previous day)

Avg. Stock per SKU 463

₹ -1.4%

Available SKUs 729

± 0.1%

Overall Stock Size 337,596 **■** -1.3%

Last 7 Days (vs. previous period)

Avg. Daily Stock per SKU 280

₹ -38.0%

Available SKU 1,177

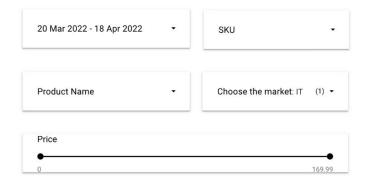
\$ 58.8%

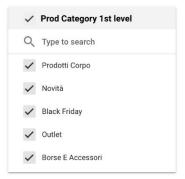
329,324

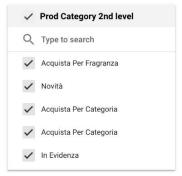
Avg. Daily Stock Size

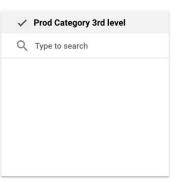
₹ -1.6%

Settings



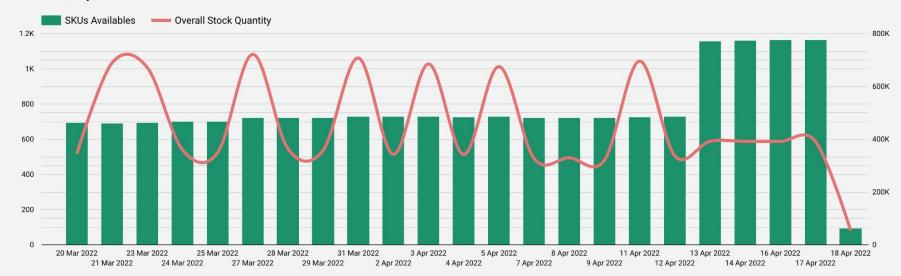






SKU Management

PRODUCT QUANTITY ON STOCK



Stock Monitoring	✓ Market	✓ Filter Stock
	Q Type to search	Q Type to search
	<u>ν</u> π	Out of Stock
	▼ ES	✓ Alert
	▼ FR	Ok

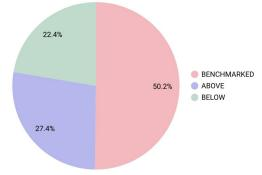


OVERVIEW PRICE MONITORING



Comparing and monitoring product prices based on:

- price aligned with the market benchmark
- above the benchmark
- below the benchmark



KEY WINS

GOALS 1 Monitoring stock trends daily

2 Analyzing price trends and related benchmarks

3 Taking strategic decisions on digital campaigns, by monitoring the ecommerce stock

RESULTS

Monitoring out-of-stock

Creating a monitoring dashboard with alerts on the out-of-stock products

Monitoring Price Trends

Creating a monitoring dashboard that tracks the price trends for best-selling products

+10% campaign performance

Improved performance of digital campaigns

WANT TO LEARN MORE? LET'S TALK:)

STOREIS.

via Carlo Leoni, 7 35139 Padova (Italy)

(+39) 049 738 6284

info@store.is

store.is